

## SS10 Specification

TV SYSTEM		NTSC	PAL	
IMAGE SENSOR		1/3-INCH I.L. CCD IMAGE SENSOR	3	
CCD TOTAL PI	IXELS	~ 410K	~ 470K	
SYNC SYSTE		INTERNAL		
MINIMUM ILLUMINATION		0.012 LUX@F1.2 /40 IRE AGC ON B/W 0.0014 LUX@F1.2 /40 IRE SENS-UP (32X) B/W		
LENS & VIEV	V ANGLE	3.6mm F2.0 / 92°		
RESOLUTION		540 TVL		
WHITE BALANCE	Mode	ATW / AWC		
DALANCE	Range	3200 ~ 10000 °K		
S/N RATIO		50DB (MIN) / 58DB (TYP) (GAMMA, APERTURE, AGC, OFF)		
DNR (DIGITAL NOISE REDUCE)		S/N UP 4.5DB		
GAIN CONTROL		AGC ON / OFF		
SENSE UP		ON /OFF (PRESET X4 ,OPTION X32)		
H - MIRROR FUNCTION		OFF / ON		
V - MIRROR	FUNCTION	OFF / ON		
B.L.C. FUNCTION		ON / OFF		
COLOR BAR		OFF / ON		
AUTO IRIS		A.E.S. / DC-IRIS		
ELECTRONIC SHUTTER		1/60~1/120,000 sec.	1/50~1/120,000 sec.	
VIDEO OUTPUT		1.0V p-p composite video at 75 ohm With monitor output		
OPERATION TEMPERATURE		-20°C TO 50°C		
OPERATIONAL HUMIDITY		WITHIN 85% RH		
POWER SUPPLY		DC12V±1V / 150MA		

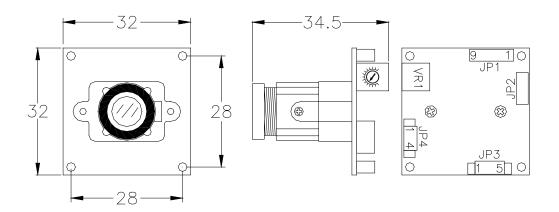
#### **Caution for Installation:**

- 1. Avoid places where there is direct sunlight. When using the camera outside.
- 2. Be careful, never let any water in this equipment.
- 3. Do not directly touch the Sensor device. If necessary, use a soft cloth moistened with alcohol to wipe off the dust.
- 4. When the camera installs in dust or wet environment, please puts into the camera housing.
- 5. Be extra careful not to shake the camera.
- 7. Be extra careful not to mistake plug in connect.
- 8. The camera are only operated with regulative adaptor DC 12V, AC to DC non-regulative adaptor may cause camera damaged.



Model No. SS10 企\_VER 1.0 Model number 53SS10

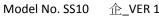
Dimension (Unit : mm /  $\pm$  0.3mm)



### Pin definition

	JP1	JP2		JP3		JP4
P1	AES/ALC		P1	+12V	P1	CONTRAL -
P2	AGC ON/OFF		P2	GND	P2	CONTRAL+
P3	ATW/AWC		P3	VIDEO OUT	P3	DRIVER+
P4	BLC OFF/ON	For	P4	MONITOR OUT	P4	DRIVER -
P5	H-MIRROR	manufacture not release	P5	GND		
P6	V-MIRROR	HOL Telease				
P7	SENS-UP (X4)					
P8	VIDEO/COLOR BAR					
P9	GND					

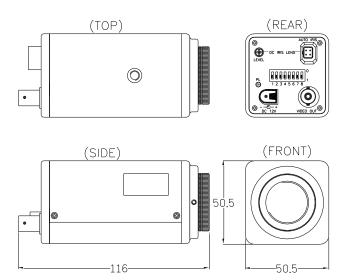




# **MINTRON**

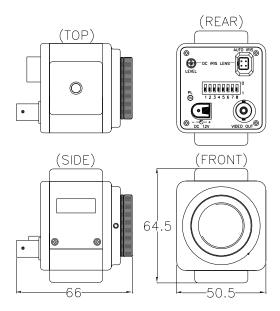
# SS10 C/CS Mount BOX

#### Dimension (Unit: $mm / \pm 0.5mm$ )



#### <u>Item No.MTV-63SS10H-D</u>

FUNCTION SWITCH		1	0
S1	AES/ALC	AES	ALC
S2	AGC	AGC ON	AGC OFF
S3	ATW/AWC	ATW	AWC
S4	BLC	BLC ON	BLC OFF
S5	H-MIRROR	NORMAL	MIRROR
S6	V-MIRROR	NORMAL	MIRROR
S7	SENS-UP (X4)	SENS-UP	SENS-UP
		ON	OFF
S8	VIDEO/COLOR	VIDEO	COLOR
	BAR		BAR

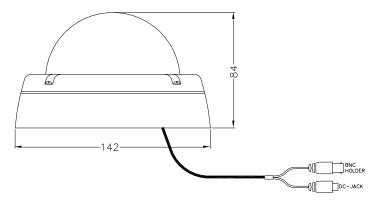


#### Item No. MTV-73SS10H-D

FUNCTION SWITCH		1	0
S1	AES/ALC	AES	ALC
S2	AGC	AGC ON	AGC OFF
S3	ATW/AWC	ATW	AWC
S4	BLC	BLC ON	BLC OFF
S5	H-MIRROR	NORMAL	MIRROR
S6	V-MIRROR	NORMAL	MIRROR
S7	SENS-UP (X4)	SENS-UP	SENS-UP
		ON	OFF
S8	VIDEO/COLOR	VIDEO	COLOR
	BAR		BAR



#### Dimension (Unit : $mm / \pm 0.3mm$ )



#### DOME Name : TD2

#### Item No.MTV-83SS10H-TD2

FUI	NCTION SWITCH	1	0	
S1	AES/ALC	AES	ALC	
S2	AGC	AGC ON	AGC OFF	
S3	ATW/AWC	ATW	AWC	
S4	BLC	BLC ON	BLC OFF	
S5	H-MIRROR	NORMAL	MIRROR	
S6	V-MIRROR	NORMAL	MIRROR	
S7	SENS-UP (X4)	SENS-UP	SENS-UP	
		ON	OFF	
S8	VIDEO/COLOR	VIDEO	COLOR	
	BAR		BAR	

#### DOME Name: WD1

#### Item No. MTV-83SS10H-WD1

